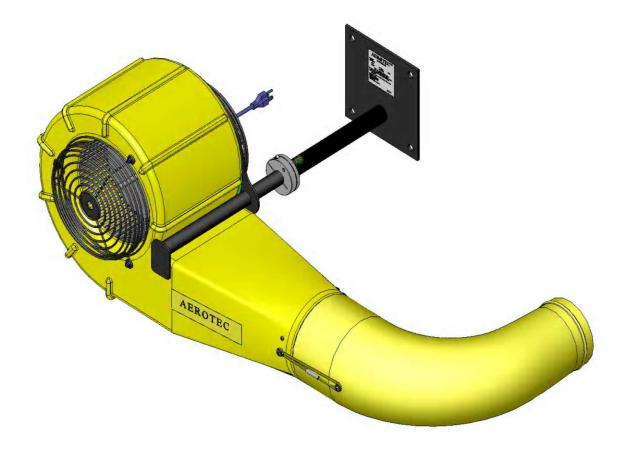
# AeroTec™

# Models 700,700-1,700-2,750,750-1,750-2,750-3





340 Gateway Park Drive North Syracuse, NY 13212 Phone: 315-463-7348 Toll Free: 866-235-7468 Fax: 315-463-8559 Email: sales@dlmanufacturing.com www.dlmanufacturing.com

## AeroTec<sup>™</sup> Installation Guide

	Table of Contents	
Page 2	General Info / Table of Contents /Approved Hardware & Fasteners	
Page 3	AeroTec <sup>™</sup> Installation and Assembly	
Page 4	AeroTec™ Right Side Mounting Chart	
Page 5	AeroTec™ Left Side Mounting Chart	
Page 6	AeroTec™ Parts List	
Page 7	DL Manufacturing Terms/Conditions/Warranty	

#### YEARLY MAINTENANCE

- 1. Check power cord for any damage.
- 2. Check mounting bolts for tightness.
- 3. Verify all finger guards are properly installed and not damaged.
- 4. Clean unit.

>WARNING!!!

- Do not install or service AEROTEC<sup>™</sup> with the power on.
- Do not use in hazardous or corrosive environments.
- Verify that AEROTEC<sup>™</sup> is not distributing exhaust fumes from fork- lifts or auxiliary equipment.

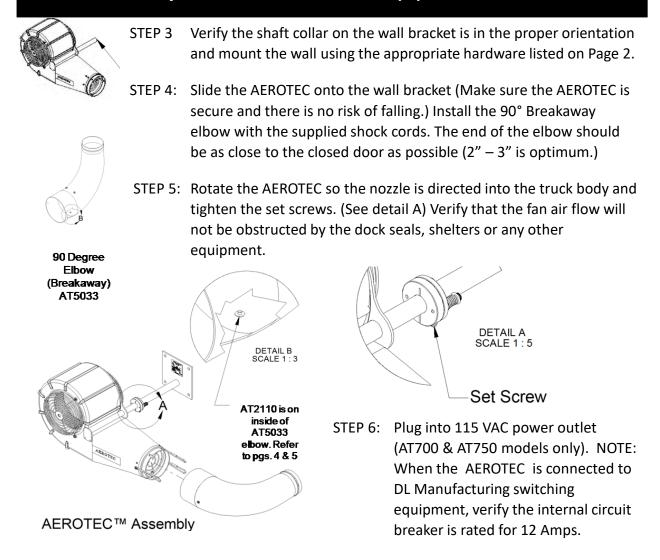
#### Approved Installer-Supplied Hardware & Fasteners

Mounting Options	Fastener Type / Hardware	Quant ity	Notes
Poured Concrete Wall	1/2" x 2-3/4" Wedge Anchor	4	Fastenal Part # 52038
Concrete Block	1/2" x 2-3/4" hollow set drop in anchor and 1/2" washer.	4	Fastenal Part # 50399
Wood backed by solid material	<ul><li>1/2" x 3" Anchor and 1/2"</li><li>washer. (Type of anchor used will depend on type of solid backing. See above methods)</li></ul>	4	
6" Bollard	6" U-Bolt / 1/2" Nylock / 1/2" Flat Washer	2/4/ 4	Fastenal Part #'s 42058 / 1137018 / 1133012
Steel	Weld	8" Weld Bead	1/4" Bead, Min 2" per side

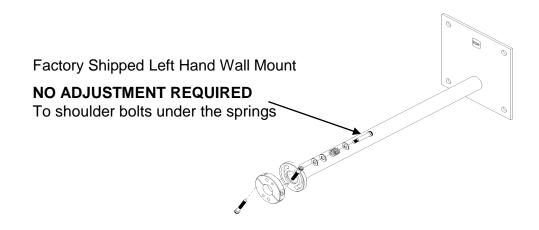
### AeroTec<sup>™</sup> Installation Guide

- STEP 1: Measure the size of the door opening and determine which side of the opening (Left or Right) the AEROTEC will be mounted.
- STEP 2: Using the charts and diagrams on pages 5 & 6 to determine the proper mounting location and orientation of the wall mount bracket.

NOTE: The mounting dimensions shown are recommended for Optimal performance. Dimensions may vary based on specific job conditions or obstacles and may require field adjustments. Verify that the outlet of the nozzle is not obstructed by dock seals, shelters other equipment

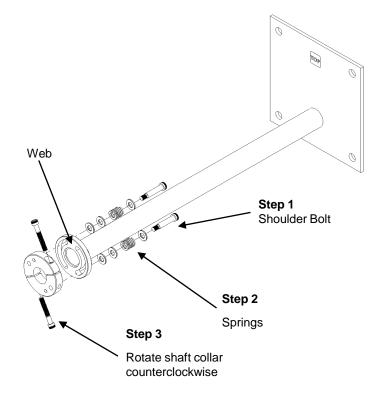


### Wall Mount Shaft Collar Positioning

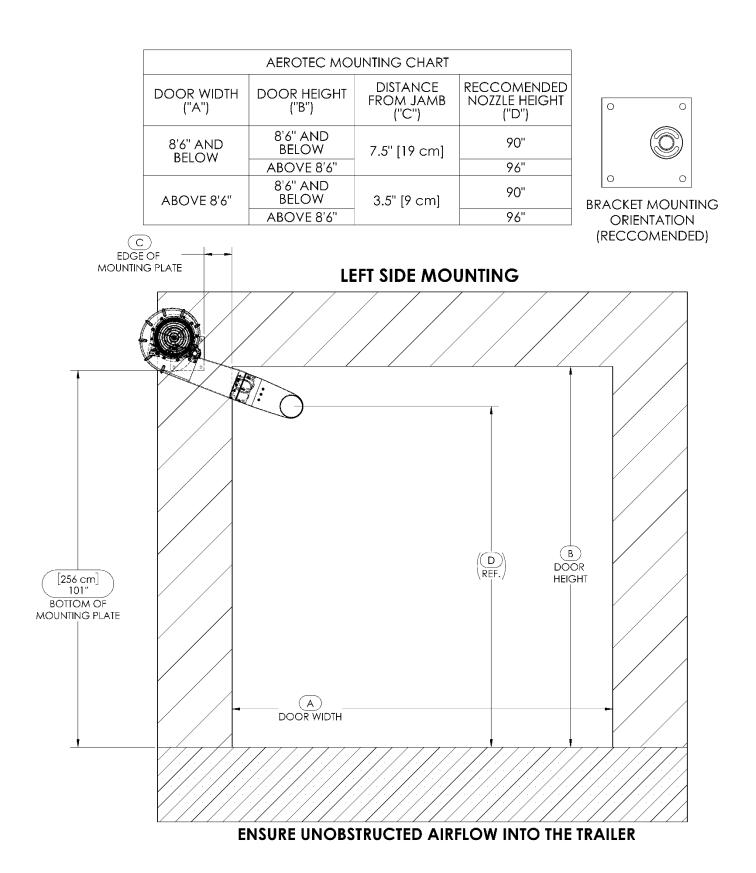


#### Wall Mount Conversion to Right Hand Mount

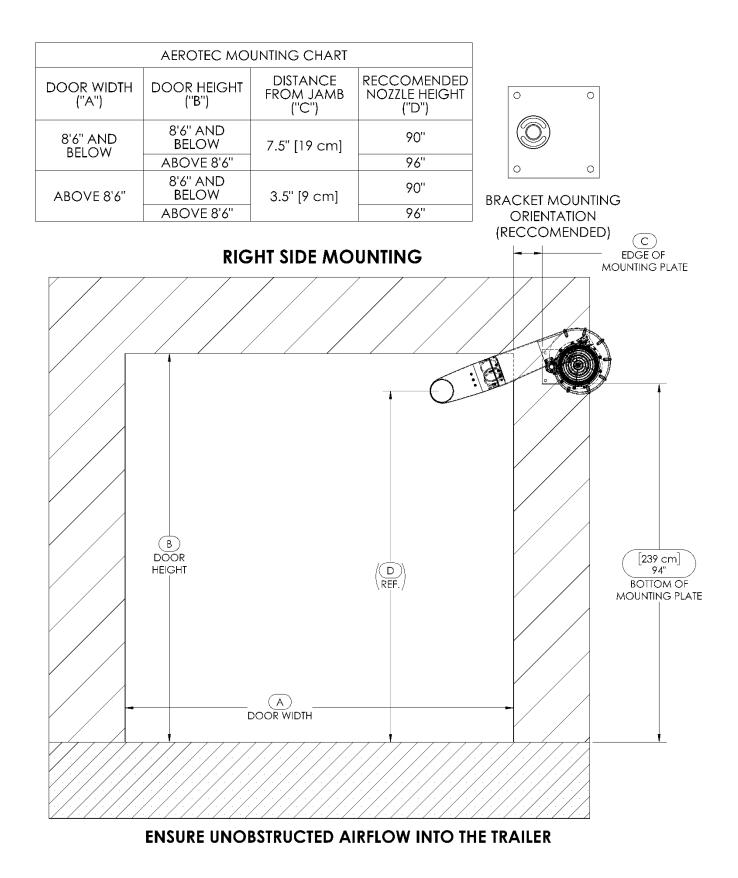
- 1. Remove both shoulder Bolts and Springs using 3/16" Allen wrench.
- 2. Rotate shaft collar counter clockwise to left hand side of web .
- 3. Reinstall both shoulder Bolts and springs.



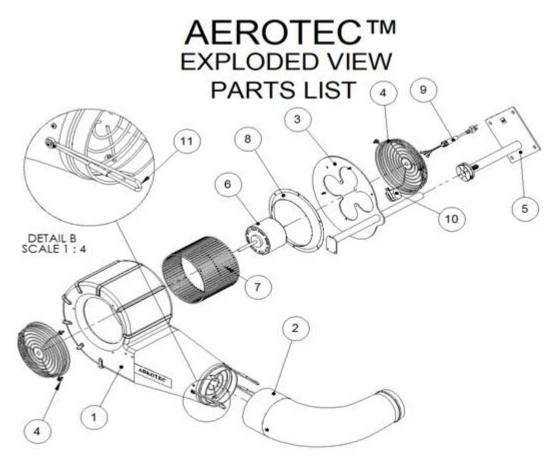
# AeroTec<sup>™</sup> Installation Guide



# **AeroTec™ Installation Guide**



### **AeroTec™ Installation Guide**



NO.	DESCRIPTION			
1	AEROTEC BLOWER HOUSING	1		
2	REPLACEMENT ELBOW			
3	3 HOUSING BRACKET ASM.			
4	FINGER GUARD ASM			
5	WALL MOUNT ASM MOTOR			
6				
7	7 BLOWER CAGE			
8	8 AIR INLET RING			
9	9 AEROTEC CORD SET			
10	10 CAPACITOR			
11	SHOCK CORD ASM	3		

#### NOTE:

AEROTEC'S COME WITH 3 DIFFERENT WALL MOUNTS DETERMINED BY INSTALL LOCATION

AT5013 12in WALL MOUNT ASSEMBLY AT5040 16in WALL MOUNT ASSEMBLY AT5016 24in WALL MOUNT ASSEMBLY

### **Electrical Ratings**

AT MODEL	VOLT / PHASE / FREQ.	AMPERAGE	RATING
AT0700	115VAC / 1PH / 60HZ	6.0A	ETL
AT0700-1	208-230VAC / 1PH / 60HZ	3.3A	
AT0700-2	277VAC / 1PH / 60HZ	2.5A	
AT0750	115VAC / 1PH / 60HZ	9.0A	ETL
AT0750-1	208-230VAC / 1PH / 60HZ	5.0A	
AT0750-2	277VAC / 1PH / 60HZ	3.7A	ETL
AT0750-3	460VAC / 1PH / 60HZ	2.3A	ETL

# AeroTec<sup>™</sup> Installation Guide<sub>Page 7</sub>

#### DL Manufacturing Terms / Conditions/ Warranty

**Shipping Times** 

~ Orders for stock items received by 3:00pm EST will be processed for shipment the next day. Orders requesting 2<sup>nd</sup> Day Air or Overnight Air received by 1:00pm will be processed for same day shipment.

Shipments / Freight

- ~ All DL Manufacturing orders will ship directly from our facility in North Syracuse, NY.
- ~ All parts will be shipped via UPS Ground unless you authorize a different service. UPS shipments are prepaid and the charges are added to your invoices.
- ~ For orders shipping by common carrier, the freight will be FOB, North Syracuse, NY. When "best way" is the
  preferred shipping method on your order, DL Manufacturing will choose the carrier, unless otherwise stated, for the
  orders shipping from this facility. No adjustments will be made after the order has shipped.

#### Returns

- ~ DL Manufacturing will issue a Returned Material Authorization (RMA) number for any product, parts and accessories. Products should not be returned without an RMA number.
- ~ Replacement parts will be invoiced at the time of shipping. Invoices will be credited upon receipt and inspection of Returned Material Authorization (RMA).
- ~ Freight for returns is paid for by the shipper unless otherwise specified by DL Manufacturing.
- ~ A restocking fee of 35% is charged for returns.
- $\sim$  All replacement parts are warranted for a period of 90 days from shipment.

Cancellation Fees

 ~ Cancellation charges may be incurred on orders cancelled with DL Manufacturing. Please contact DL Manufacturing to discuss each situation.

#### Warranty Policy

 ~ All Products (excluding bulbs) manufactured by DL Manufacturing are warranted to be free from defects for a period of 12 months from the date of shipment, excluding doors, which have a warranty period of 12 months from date of installation or 18 months from shipment, whenever occurs first. This warranty does not cover unreasonable/improper use or use beyond rated conditions, improper storage, negligence or accident; damage because of incorporated use of equipment with Goods, after Customer has or reasonably should have, knowledge of any defect; or improperly installed by any other Person that is unauthorized by DL Manufacturing. This warranty is subject to customer covenants to inform all subsequent buyers of the Goods of the limitation on and exclusive of warranties provided for herein. Customer hereby indemnifies and agrees to hold DL Manufacturing harmless from and against all losses, costs and expenses, including reasonable attorney's fees incurred by DL Manufacturing as a result of any third party claim relating to the purchase, sale or use of, or otherwise relating to, the Goods covered by this Agreement. In no event shall DL Manufacturing be required to repair, replace or reimburse Customer for more than the part or material that is found to be defective and DL Manufacturing's liability shall in such event be no greater than the invoiced price of the item and shall not include labor, shipping or other costs incurred in connection with the reshipment of defective Goods to DL Manufacturing or the reinstallation of such Goods after any repair or replacement. The remedy set forth in this paragraph is expressly agreed to be the sole and exclusive remedy for any breach of warranty. This warranty is exclusive and in lieu of all other warranties expressed or implied, including but not limited to any warranty of merchantability or of fitness for a particular purpose. Limitation of Liability - In no event as a result of breach of contract, warranty or negligence shall DL Manufacturing be liable for special, or consequential damages including but not limited to loss of profits or revenues, loss of any equipment, cost of capital, cost of substitute equipment, facilities or services, downtime costs or claims of purchasers of the Customer for such damages. Additionally, DL Manufacturing will not be liable for any delay in the performance of contracts and orders, or in the shipment and delivery of goods, or for any damage suffered by the Customer by reason of delay, when such delay is, directly or indirectly, caused by force majeure, including war, Government interference, strikes, embargoes, shortage of labor. fuel, fires, floods, or any other cause or cause whether or not similar in nature to any of those herein before specified beyond DL Manufacturing's control.

#### Service & Support Helpline: 866.461.1246 Service & Support Email: <u>dlservice@dlmanufacturing.com</u>