

Versa

Light.

Air Flow







PATENT PENDING

# NEW! LED Versa Light Series 450 with a Compact Circular LED Light Head



Durable Compact Circular LED Light Head with 23° Focused Lens.

#### Get all the facts on LED dock lights.

**Not all LED lights are created equally.** The LED Versa Light® provides Sustainability by Ensuring Quality and Performance for the Long Term – minimizing your cost of ownership.

**Nothing lights up a trailer like an LED Versa Light®.** The LED Versa Light® effectively illuminates the ENTIRE INSIDE of an 8' X 53' trailer. Other dock lights feature a 53' narrow beam of light with a spotlight quality; we focus on details like lighting up the sides too.

**Longer Life** – Our patented, fan-cooled design allows us to provide a light with superior output, and longer life LED's of 85,000 hours and more importantly, we have eliminated the harsh glare typical of other LED docklights.

Easy on the eyes — Engineered to maintain the same color temperature as our halogen bulb Versa Light™ Suitable for food grade applications



**Twice the Light Output** 



**Withstands Sudden Impact** 







## LED Versa Light® Series 450

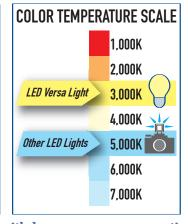
# Offers MORE Light, LESS Glare!

Don't blind your dock workers - See why color temperature matters

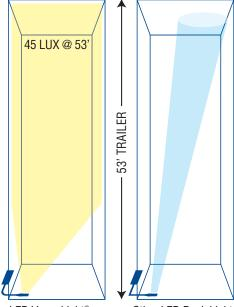








LED Versa Light® delivers more light output with less power consumption and less environmental impact than other conventional light sources



LED Versa Light® Series 450 illuminates the entire trailer

Other LED Dock Lights use a narrow-focused spotlight effect

#### **Model 450 Features**

- Easily Positioned
- Durable Construction
- Shock/Vibration Resistant
- Fan Cooled
- Circuit Breaker Switch
- Grounded Plug
- Stainless Steel Flexible Tube
- Welded Steel Housing
- Durable Protective LED Shield
- ■23° Focused Lens

### **Product Specifications**

- ■120 volt, .5A, 60Hz
- Amperage Draw .5A max
- ■57 Watt Average
- Adjustable/Flexible Tube
- Solid State Step Down Power Supply
- Built-in Cooling Fan
- Circuit Breaker Switch
- Pre-drilled Holes for Easy Installation
- ■85,000 Hours LED Life

Model 457 - 277 volt International Model - 230 volt, 50-60HZ

### Suitable for Food Grade Application

Get your FREE personalized ROI analysis call toll free 866-235-7468 today!

Visit www.dlmanufacturing.com to view our complete line of loading dock products.



PATENT PENDING

A Product of



340 Gateway Park Drive North Syracuse, NY 13212 Phone: 315-463-7348 Fax: 315-463-8559 www.dlmanufacturing.com

**TOLL FREE 866-235-7468** 

